Lesson 13

Objective: Identify a shaded fractional part in different ways depending on the designation of the whole.

Suggested Lesson Structure

Total Time	(60 minutes)
Student Debrief	(11 minutes)
Concept Development	(35 minutes)
Application Problem	(5 minutes)
Fluency Practice	(9 minutes)

Fluency Practice (9 minutes)

•	Skip-Count by Fourths on the Clock 3.G.2, 3.NF.1	(3 minutes)
•	Division 3.0A.2	(3 minutes)
•	Draw a Whole 3.NF.3c	(3 minutes)

Skip-Count by Fourths on the Clock (3 minutes)

Materials: (T) Clock

Note: This activity reviews counting by fourths on the clock from Module 2.

- T: (Hold or project a clock.) Let's skip-count by fourths on the clock starting with 1 o'clock.
- S: 1, quarter past 1, half past 1, quarter 'til 2, 2, quarter past 2, half past 2, quarter 'til 3, 3.
- T: Stop. From 3:00, skip-count by fourths backward.
- 3, quarter 'til 3, half past 2, quarter past 2, 2, quarter 'til 2, half past 1, quarter past 1, 1. S:

Continue counting up and down by fourths.

Division (3 minutes)

Note: This activity reviews division from Modules 1 and 3.

- T: (Write $4 \div 2 =$ _____.) Say the number sentence and the answer.
- S: 4 divided by 2 equals 2.

Continue with the following possible sequence: $6 \div 2$, $6 \div 3$, $8 \div 2$, $8 \div 4$, $10 \div 2$, $10 \div 5$, $12 \div 2$, $12 \div 6$, $12 \div 4$, and 12 ÷ 3.



Identify a shaded fractional part in different ways depending on the designation of the whole.



Draw a Whole (3 minutes)

Materials: (S) Personal white board

Note: This activity reviews representing the whole when given 1 equal part from Lesson 12.

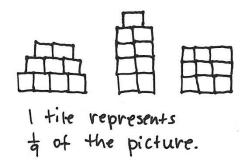
- T: Draw 1 unit on your personal white board.
- S: (Draw 1 unit.)
- T: Label the unit $\frac{1}{3}$. (After students label.) Now draw a possible whole that corresponds to your unit of $\frac{1}{3}$.

Continue with the following possible sequence: $\frac{1}{5}$, $\frac{1}{6}$, $\frac{1}{4}$, and $\frac{1}{2}$.

Application Problem (5 minutes)

Davis wants to make a picture using 9 square tiles. What fraction of the picture does 1 tile represent? Draw 3 different ways Davis could make his picture.

Note: This problem reviews identifying the unit fraction from Topic B. Invite students to share their pictures and discuss why their unit fraction is the same, even though their pictures are different.

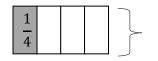


Lesson 13

Concept Development (35 minutes)

Materials: (S) 1 index card (or per pair), black marker, fraction strips, personal white board

T: Fold your index card to make 4 equal units. Shade and label the first unit. Each part is equal to what fraction of the whole?



1 card is 1 whole

- S: 1 fourth.
- T: What is the whole?
- S: The index card.
- T: With a black marker, trace the outside of your card to show the whole.



1 card is 1 whole



Identify a shaded fractional part in different ways depending on the designation of the whole.



T: Flip your index card over so you cannot see the fraction you wrote. The new whole is half of the card. Outline

it with a marker. (After students outline.) Use your

on the other side. (After students shade.) Talk with

pencil to shade the same amount of space you shaded

your partner about how to label the shaded amount on

 $\frac{1}{2}$ card is 1 whole

- S: The shaded part is $\frac{1}{2}$ because the new whole is different. I see the whole. The shaded part is just half of that. T: Changing the whole changed the unit fraction that we use to describe the shaded part. What was 1 fourth of the whole card is 1 half of the new, smaller whole. Display the figure to the right, and give students a fraction strip of the same length.
 - T: This time, the whole is the entire rectangle. Trace the outline of your fraction strip, and then shade to draw the model on your board.
 - S: (Draw the model.)

this side of the card.

1

2

- T: Tell your partner how you can figure out what fraction is shaded.
- S: I can estimate and draw lines to partition the rectangle. \rightarrow I can fold my fraction strip to figure out the unit fraction. \rightarrow Either way, 2 thirds are 1 1 1 shaded. 3
- T: Now, use your fraction strip to measure, partition, and label.
- T: (Show the figure to the right, and have students draw it on their boards using fraction strips for accuracy.) If each of the outlined rectangles represents 1 whole, then what fraction is shaded? Discuss with your partner.
- S: I can fold my fraction strip to measure the parts. \rightarrow I can estimate to draw lines inside the small rectangles and partition each into 3 equal pieces. \rightarrow Then 1 whole rectangle and 1 third are shaded, or $\frac{4}{3}$.
- Talk with your partner about why it's important to know the whole. T:
- S: (Discuss.)


EUREKA



Lesson 13:



Identify a shaded fractional part in different ways depending on the







NOTES ON

MULTIPLE MEANS

OF ENGAGEMENT:

Have students working above grade

such as, "What number patterns (or relationships) do you notice?"

level answer an open-ended question



3



3

This work is licensed under a

MP.3

Display the picture to the right.

T: For his birthday, Kyle's mom brought in cake to share with the class. When she picked up the 2 cake pans at the end of the day, she said, "Wow, your friends ate $\frac{3}{4}$ of the cake." Kyle said, "No, Mom, we ate $\frac{6}{4}$ cakes." Talk to a partner: Who is right? Use

pictures, words, or numbers on your boards to help prove your answer.

S: (Discuss.)

MP.3

Problem Set (10 minutes)

Students should do their personal best to complete the Problem Set within the allotted 10 minutes. For some classes, it may be appropriate to modify the assignment by specifying which problems they work on first. Some problems do not specify a method for solving. Students should solve these problems using the RDW approach used for Application Problems.

Student Debrief (11 minutes)

NOTES ON MULTIPLE MEANS OF ACTION AND EXPRESSION:

Support English language learners as they construct their written response to Problem 7. Read the prompt aloud, or have students read chorally. Provide sentence starters and a word bank.

Sentence starters may include:

- "I agree with...because..."
- "I think...is right because..."

Below are some possible words for the word bank:

specify	shaded	rectangle
whole	fourths	halves

Lesson Objective: Identify a shaded fractional part in different ways depending on the designation of the whole.

The Student Debrief is intended to invite reflection and active processing of the total lesson experience.

Invite students to review their solutions for the Problem Set. They should check work by comparing answers with a partner before going over answers as a class. Look for misconceptions or misunderstandings that can be addressed in the Debrief. Guide students in a conversation to debrief the Problem Set and process the lesson.

Any combination of the questions below may be used to lead the discussion.

- In Problems 6(a)–6(d), box the rope that represents the whole. Circle the rope that represents the part.
- Compare Problems 6(e) and 6(f) to illustrate the part–whole relationship.
- Compare Rope C in Problems 6(a) and 6(d).
- Compare Rope B in Problems 6(a) and 6(d).



NOTES ON MULTIPLE MEANS OF ENGAGEMENT:

Model a few examples of the Problem Set activities to support students working below grade level. Make sure they can specify the whole. Say, "Trace the whole with your finger."

To aid partitioning in Part B, cover all but the shaded part.

For Problem 6, have students organize the data with a chart or table to facilitate comparisons, if needed.



Lesson 13:

Identify a shaded fractional part in different ways depending on the designation of the whole.



150

This work is derived from Eureka Math ™ and licensed by Great Minds. ©2015-Great Minds. eureka math.org This file derived from G3-M5-TE-1.3.0-06.2015

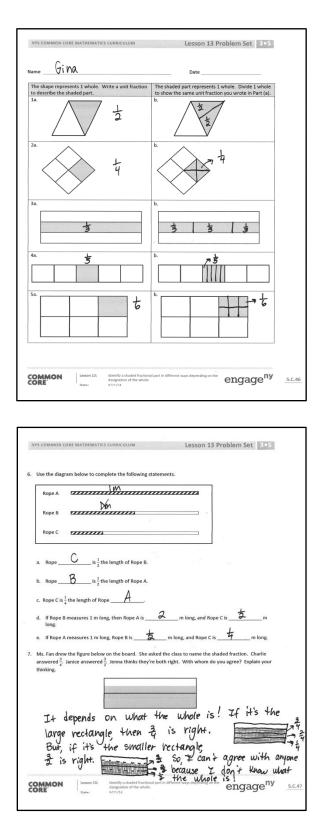
(cc) BY-NC-SA

Creative Commons Attribution-NonCommercial-ShareAlike 3.0 Unported License.



Exit Ticket (3 minutes)

After the Student Debrief, instruct students to complete the Exit Ticket. A review of their work will help with assessing students' understanding of the concepts that were presented in today's lesson and planning more effectively for future lessons. The questions may be read aloud to the students.



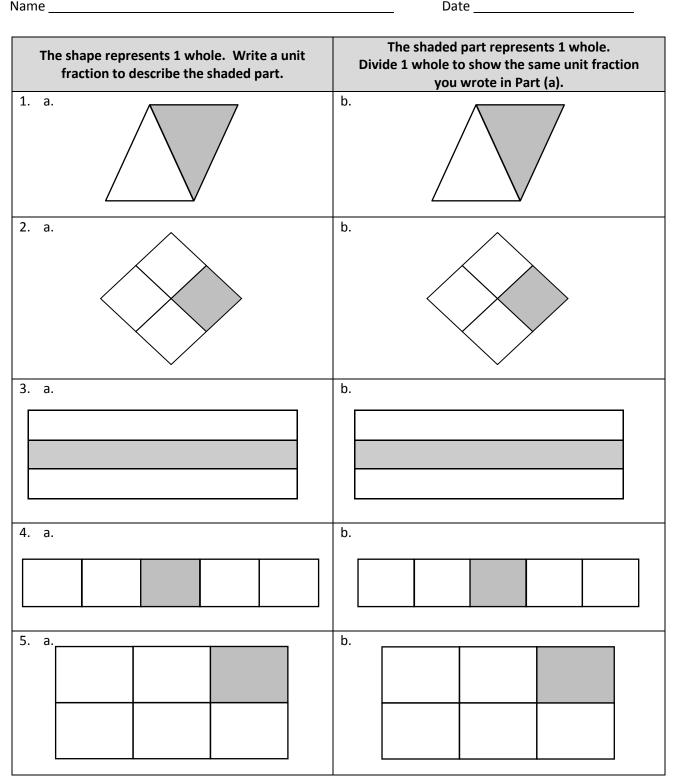
EUREKA MATH

Lesson 13:

Identify a shaded fractional part in different ways depending on the designation of the whole.



Date _____





Lesson 13:


Identify a shaded fractional part in different ways depending on the designation of the whole.



6. Use the diagram below to complete the following statements.

	Rope A			
	Rope B]	
	Rope C]	
a.	Rope	is $\frac{1}{2}$ the length of Rope B.		
b.	Rope	is $\frac{1}{2}$ the length of Rope A.		
c.	Rope C is $\frac{1}{4}$	the length of Rope		
d.	If Rope B m long.	neasures 1 m long, then Rope A is	m long, and Rope C is	m
e.	If Rope A n	neasures 1 m long, Rope B is	m long, and Rope C is	m long.

7. Ms. Fan drew the figure below on the board. She asked the class to name the shaded fraction. Charlie answered $\frac{3}{4}$. Janice answered $\frac{3}{2}$. Jenna thinks they're both right. With whom do you agree? Explain your thinking.





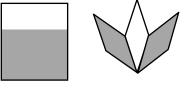
Identify a shaded fractional part in different ways depending on the designation of the whole.



Name

Date _____

Ms. Silverstein asked the class to draw a model showing $\frac{2}{3}$ shaded. Karol and Deb drew the models below. Whose model is correct? Explain how you know.



Karol's Diagram

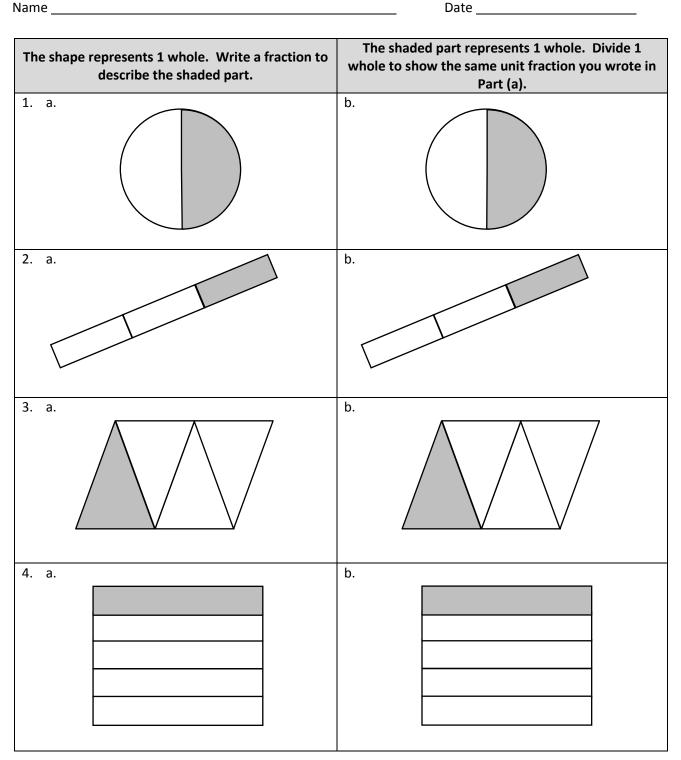
Deb's Diagram



Identify a shaded fractional part in different ways depending on the designation of the whole.



Date _____





Lesson 13:

Identify a shaded fractional part in different ways depending on the designation of the whole.



5. Use the pictures below to complete the following statements.



- a. Towel Rack ______ is about $\frac{1}{2}$ the length of Towel Rack C.
- b. Towel Rack ______ is about $\frac{1}{3}$ the length of Towel Rack C.
- c. If Towel Rack C measures 6 ft long, then Towel Rack B is about ______ ft long, and Towel Rack A is about ______ ft long.
- d. About how many copies of Towel Rack A equal the length of Towel Rack C? Draw number bonds to help you.
- e. About how many copies of Towel Rack B equal the length of Towel Rack C? Draw number bonds to help you.



Lesson 13:

Identify a shaded fractional part in different ways depending on the designation of the whole.

- Draw 3 strings—B, C, and D—by following the directions below. String A is already drawn for you. 6.
 - String B is $\frac{1}{3}$ of String A.
 - String C is $\frac{1}{2}$ of String B.
 - String D is $\frac{1}{3}$ of String C.

Extension: String E is 5 times the length of String D.

String A Kernet String A Kerne



Lesson 13:

Identify a shaded fractional part in different ways depending on the designation of the whole.

