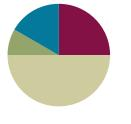


# Lesson 12

Objective: Solve word problems involving area.

### **Suggested Lesson Structure**

Total Time	(60 minutes)
Student Debrief	(10 minutes)
Concept Development	(30 minutes)
Application Problem	(5 minutes)
Fluency Practice	(15 minutes)



# **Fluency Practice (15 minutes)**

- Group Counting 3.OA.1 (3 minutes)
- Multiply by 7 3.OA.7 (7 minutes)
- Find the Side Length 3.MD.7 (5 minutes)

## **Group Counting (3 minutes)**

Note: Group counting reviews interpreting multiplication as repeated addition.

Instruct students to count forward and backward, occasionally changing the direction of the count.

- Fours to 40
- Sixes to 60
- Eights to 80
- Nines to 90

## Multiply by 7 (7 minutes)

Materials: (S) Multiply by 7 (6–10) Pattern Sheet

Note: This activity builds fluency with multiplication facts using units of 7. It works toward students knowing from memory all products of two one-digit numbers. See Lesson 2 for the directions for administration of a Multiply-By Pattern Sheet.

- T: (Write  $7 \times 7 =$ \_\_\_.) Let's skip-count up by sevens. (Count with fingers to 7 as students count.)
- S: 7, 14, 21, 28, 35, 42, 49.
- T: Let's see how we can skip-count down to find the answer, too. (Show 10 fingers.) Start at 70. (Count down with your fingers as students say numbers.)
- S: 70, 63, 56, 49.







Continue with the following possible sequence:  $9 \times 7$ ,  $6 \times 7$ , and  $8 \times 7$ .

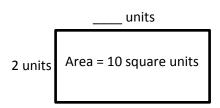
T: (Distribute Multiply by 7 (6–10) Pattern Sheet.) Let's practice multiplying by 7. Be sure to work left to right across the page.

# Find the Side Length (5 minutes)

Materials: (S) Personal white board

Note: This fluency activity reviews the relationship between side lengths and area.

- T: (Project a rectangle with a width of 2 units and an unknown length. Inside the rectangle, write *Area = 10 square units*.) Say the area of the rectangle.
- S: 10 square units.
- T: What's the width of the rectangle?
- S: 2 units.
- T: (Write 2 units × \_\_\_\_ units = 10 square units.) On your personal white board, complete the equation, filling in the unknown length.



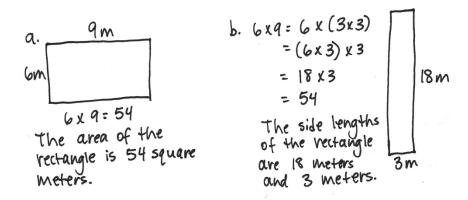
Lesson 12

S: (Write 2 units × 5 units = 10 square units.)

Continue with the possible following sequence: 1 unit × \_\_ units = 8 square units, 5 units × \_\_ units = 15 square units, 3 units × \_\_ units = 18 square units, and 6 units × \_\_ units = 24 square units.

# **Application Problem (5 minutes)**

- a. Find the area of a 6 meter by 9 meter rectangle.
- b. Use the side lengths, 6 m × 9 m, to find different side lengths for a rectangle that has the same area.
  Show your equations using parentheses. Then estimate to draw the rectangle and label the side lengths.



Note: This problem reviews using the associative property to generate whole number side lengths of rectangles with a given area.





Lesson 12:

# Concept Development (30 minutes)

Materials: (S) Personal white board

## Problem 1: Solve area word problems with 1 side length unknown.

Write or project the following problem: The area of Theo's banner is 32 square feet. If the length of his banner measures 4 feet, how wide is his banner?

- T: What information do we know?
- S: The area and length of Theo's banner.
- T: What information do we not know?
- S: The width.
- T: I'll draw an area model and use a letter for what we don't know. (Draw an incorrectly scaled model such as the one shown on the right.)
- T: If the length is 4 feet and the area is 32 square feet, can the width be less than 4 feet?
- S: No, the width needs to be more than 4 feet.  $\rightarrow$  The width should be more than 4 feet because 4 times 4 only equals 16, but the area is 32 square feet.
- T: Talk to your partner: Is the area model I drew an accurate representation of the rectangle in the problem? How do you know?
- S: No, because the width should be much longer than the length.
- T: Work with your partner to correctly redraw my area model on your board.
- S: (Draw as shown on the right.)
- T: How can we find the value of *w*?
- S: Divide 32 by 4.
- T: Write a division equation to find the value of *w*.
- S: (Write  $32 \div 4 = w$ .)
- T: What is the value of w?
- S: 8.

EUREKA

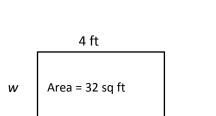
**MP.6** 

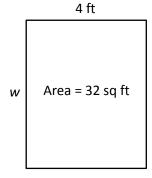
- T: So, the width of Theo's banner is just 8? 8 what?
- S: 8 feet!

Repeat the process with the following suggestions:

- The area of a piece of paper is 72 square inches. Margo measures the length of the paper and says it is 8 inches. What is the width of the piece of paper?
- Jillian needs to draw a rectangle with an area of 56 square centimeters and a width of 7 centimeters.
  What is the length of the rectangle that Jillian needs to draw?

Solve word problems involving area.





This work is licensed under a

CC BY-NC-SA



Creative Commons Attribution-NonCommercial-ShareAlike 3.0 Unported License.

151

#### Problem 2: Choose a strategy to find the area of a larger rectangle.

Write or project the following problem: Amir is getting carpet in his bedroom, which measures 7 feet by 15 feet. How many square feet of carpet will Amir need?

- T: Draw an area model to represent Amir's bedroom. Write an expression that shows how to find the area.
- S: (Draw as shown to the right.)
- T: Talk to your partner: How can we find the area of Amir's bedroom since the measurements are so large?
- S: We can break the room up into two smaller rectangles and add their areas together. → We can also break apart one of the factors in 7 × 15 to come up with a multiplication sentence that is easier to solve.
- T: Decide with your partner which strategy you'll use to find the area. Then, solve.
- S: (Decide on a strategy and solve.)
- T: What is the area of Amir's bedroom?
- S: 105 square feet!

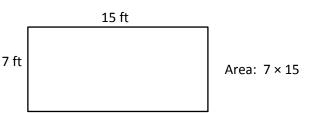
Invite students to share which strategy they chose and why; ask them to articulate how they used the strategy to solve the problem. For the break apart and distribute strategy, students may have broken apart the rectangle several different ways.

Continue with the following suggested examples, encouraging students to try different strategies:

- Maya helps her family tile the bathroom wall. It measures 12 feet by 11 feet. How many square foot tiles does Maya need to cover the wall?
- Francis washes all of the windows outside his parents' bookstore; there are 5 windows, each one is 6 feet wide and 8 feet high. What is the total area of the windows that Francis washes?

#### **Problem Set (10 minutes)**

Students should do their personal best to complete the Problem Set within the allotted 10 minutes. For some classes, it may be appropriate to modify the assignment by specifying which problems they work on first. Some problems do not specify a method for solving. Students should solve these problems using the RDW approach used for Application Problems.



Lesson 12

# NOTES ON MULTIPLE MEANS OF ACTION AND EXPRESSION:

Offer planning and strategy development support to learners, if needed. Some learners may use a method simply because they are not fluent in an alternative method. Model a think-aloud in which two or more strategies are possible, reason about your selection, and solve. This may take more time than allotted here. Consider pre-teaching in order to preserve the pace of the lesson and to maximize every student's participation.

#### NOTES ON MULTIPLE MEANS OF ENGAGEMENT:

During the Problem Set, extend Problem 4 to students working above grade level. Have students model all possible rectangles with an area of 64. Or, have students model up to eight ways of breaking their rectangle (Part b) into two smaller rectangles. Make it an exciting, perhaps timed, competition. Always offer challenges and extensions to learners as alternatives rather than additional busy work.



Lesson 12: Solve word problems involving area.

engage<sup>ny</sup>

152

This work is derived from Eureka Math <sup>™</sup> and licensed by Great Minds. ©2015-Great Minds. eureka math.org This file derived from G3-M4-TE-1.3.0-06.2015



# **Student Debrief (10 minutes)**

Lesson Objective: Solve word problems involving area.

The Student Debrief is intended to invite reflection and active processing of the total lesson experience.


Invite students to review their solutions for the Problem Set. They should check work by comparing answers with a partner before going over answers as a class. Look for misconceptions or misunderstandings that can be addressed in the Debrief. Guide students in a conversation to debrief the Problem Set and process the lesson.

Any combination of the questions below may be used to lead the discussion.


- What shape is the sticky note in Problem 1? How do you know?
- Share student explanations to Problem 2(b).
- What is another way the artist's mural in Problem 3 could have been broken apart?
- How did you identify Alana's pattern in Problem 4?
- Discuss how you found the area of two pieces of Jermaine's paper in Problem 5. Why was it necessary to find the unknown side length first? Are there any other ways to find the area of the two pieces of paper? (81 - 27 = 54)
- How were all of today's word problems related? Does the unknown in a problem change the way you solve it? Why or why not?

#### Exit Ticket (3 minutes)

After the Student Debrief, instruct students to complete the Exit Ticket. A review of their work will help with assessing students' understanding of the concepts that were presented in today's lesson and planning more effectively for future lessons. The questions may be read aloud to the students.



Lesson 12





L2: Solve word problems involving area.



153

Multiply. 7 x 2 = \_\_\_\_ 7 x 3 = \_\_\_\_ 7 x 4 = 7 x 1 = 7 x 6 = 7 x 7 = 7 x 5 = 7 x 8 = 7 x 10 = 7 x 5 =  $7 \times 6 =$ 7 x 9 = 7 x 5 = 7 x 7 = 7 x 5 = 7 x 8 = 7 x 9 = 7 x 5 = 7 x 5 = \_\_\_\_\_ 7 x 10 = 7 x 6 = \_\_\_\_\_ 7 x 5 = \_\_\_\_ 7 x 6 = \_\_\_\_ 7 x 7 = \_\_\_\_ 7 x 6 = 7 x 8 = 7 x 6 = 7 x 9 = 7 x 7 = \_\_\_\_ 7 x 6 = 7 x 6 = 7 x 7 = 7 x 8 = 7 x 7 = 7 x 9 = 7 x 7 = 7 x 8 = \_\_\_\_\_ 7 x 6 = \_\_\_\_ 7 x 8 = \_\_\_\_ 7 x 7 = 7 x 8 = 7 x 9 = 7 x 9 = 7 x 6 = 7 x 9 = 7 x 7 = 7 x 9 = 7 x 8 = 7 x 8 = 7 x 6 = 7 x 9 = 7 x 9 = 7 x 7 = \_\_\_\_\_ 7 x 9 = \_\_\_\_ 7 x 6 = \_\_\_\_ 7 x 8 = 7 x 7 = 7 x 6 = 7 x 9 = 7 x 8 = multiply by 7 (6-10)

EUREKA MATH

Lesson 12: Solve word problems involving area.



Name \_\_\_\_\_

Date \_\_\_\_\_

Each side on a sticky note measures 9 centimeters. What is the area of the sticky note? 1.

2. Stacy tiles the rectangle below using her square pattern blocks.

a. Find the area of Stacy's rectangle in square units. Then, draw and label a different rectangle with whole number side lengths that has the same area.


b. Can you draw another rectangle with different whole number side lengths and have the same area? Explain how you know.



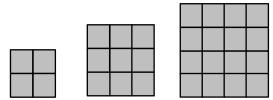
Solve word problems involving area.



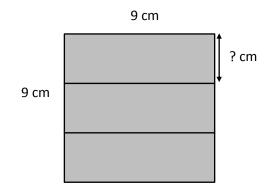
3. An artist paints a 4 foot × 16 foot mural on a wall. What is the total area of the mural? Use the break apart and distribute strategy.



4. Alana tiles the 3 figures below. She says, "I'm making a pattern!"



- a. Find the area of Alana's 3 figures and explain her pattern.
- b. Draw the next 2 figures in Alana's pattern and find their areas.
- 5. Jermaine glues 3 identical pieces of paper as shown below and makes a square. Find the unknown side length of 1 piece of paper. Then, find the total area of 2 pieces of paper.









Name \_\_\_\_\_

Date \_\_\_\_\_

1. A painting has an area of 63 square inches. One side length is 9 inches. What is the other side length?

9 inches Area = 63 square inches

2. Judy's mini dollhouse has one floor and measures 4 inches by 16 inches. What is the total area of the dollhouse floor?



12: Solve word problems involving area.





Name

Date \_\_\_\_\_

1. A square calendar has sides that are 9 inches long. What is the calendar's area?

2. Each

is 1 square unit. Sienna uses the same square units to draw a 6 × 2 rectangle and says

that it has the same area as the rectangle below. Is she correct? Explain why or why not.

The surface of an office desk has an area of 15 square feet. Its length is 5 feet. How wide is the office 3. desk?



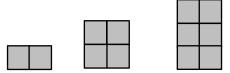
Solve word problems involving area.





A rectangular garden has a total area of 48 square yards. Draw and label two possible rectangular 4. gardens with different side lengths that have the same area.

Lila makes the pattern below. Find and explain her pattern. Then, draw the *fifth* figure in her pattern. 5.





Solve word problems involving area.



